Zoom link https://emory.zoom.us/j/97157454821

Spring 2022 Big/Small Data & Visualization Soc/Ling/QSS 446W

Soc 509

"[an] imagined future in which the long-established way of doing scientific research is replaced by computers that divulge knowledge from data at the

press of a button..."

Emory University

Roberto Franzosi

Office Room No. 212 Tarbutton Hall

Email Email rfranzo@emory.edu

Office Hours Tu-Th 1:00-2:30 or by appointment

Personal meeting room (Office hours) https://emory.zoom.us/j/8166581703

Lectures Tu-Th 2:30-3:45, Callaway Center C101 after the online period

Undergraduate TAs Eden Medina

Email eden.medina@emory.edu

Personal meeting room (Office hours by appointment)

https://us02web.zoom.us/j/83947900879

Allison Reinhardt

allison.brooke.reinhardt@emory.edu

Personal meeting room (Office hours by appointment)

https://emory.zoom.us/j/4339176194

DEADLINES AND IMPORTANT DATES

First day of class

Last day of class

January 11

April 25

Spring break March 7-11 no classes

Homework Due each Sunday at midnight

Software Problems Raise issue on GitHub

Presentations A set of 3 presentations per team, due each Thursday for

selected teams, starting on week 3

Table of Contents

COURSE OBJECTIVES	
Tools of analysis and visualization of text data	6
Learning the language of Natural Language Processing (NLP)	6
Big data/small data	
Visualization and a world of beauty. A game changer?	6
Why should YOU take this course: Learning outcomes	
446WR fulfills the writing requirement	
Welcome to the 21 st century!	8
Learning outcomes	8
Ongoing measurement of learning outcomes	8
Is this a course for YOU?	
No prerequisites	8
No prerequisites but A hard course?	8
GUI (Graphical User Interface): HELP, Read Me, TIPS, Reminders, Videos	
All you need to do is press buttons but interpret results!	
Download and install the NLP Suite and other software	
NLP Suite welcome GUI	9
You need a work partner	10
You also need a corpus	11
What is a corpus?	11
What types of files do you need for your corpus (csv, pdf, docx)? Txt!!!	11
And where would you get this corpus?	
Option 1: Work on corpora provided in the course	11
Option 2: Get your own corpus	
Web scraping	12
Weekly homework assignments	13
Homework rubrics	13
GRADING	13
Participation (5%)	14
Presentations (35%) – Starting on week 3	14
Homework (60%)	14
Bonus points	14
HONOR CODE	15
WEEKLY HOMEWORK	15
WEEKLY TOPICS & READINGS	15
Required & suggested readings	
Where will you find the readings?	15
Introduction (Week 1, January 11-13)	16
Big data and "distant reading"	16
Digital humanities: What is it?	16
File types doc, docx, rtf, txt, pdf) and what to do about it	16
NLP: What is it?	16
Preparing your corpus for "distant reading"	
Becoming familiar with the suite of Java and Python NLP tools	16
Homework 1 (due Sunday January 16, at midnight)	17
Installing NLP software for distant reading	17

Part I (Week 2, January 18-20): Corpus Statistics and Words Visualization	17
Corpus Statistics	17
Visualization in Digital humanities	18
Word clouds	18
Excel charts (with hover-over effects)	18
Network graphs: Mapping relations	19
Knowledge graphs (KG) and HTML annotated files	19
Maps: Space (and time)	19
Homework 2 (due Sunday January 23, at midnight)	21
A basic look at a corpus via distant reading	21
Part II (Week 3, January 25-27): Topic Modeling & Word2Vec	21
What are the topics in your corpus?	
Topic modeling via Gensim and MALLET	
Word2Vec	
Homework 3 CANCELLED (NOT due Sunday January 30, at midnight)	
Part III (Week 4, February 1-3): NLP (Natural Language Processing): Basic language	
Sentence splitter, tokenizer, lemmatizer, parser	
The Stanford CoreNLP parsers	
Meet the CoNLL table	
Homework 4 (due Sunday February 6, at midnight)	24
Topic modeling & Word2Vec	
Part IV (Week 5, February 8-10): The CoNLL table, Named Entity Recognition (NER) and	d
CoreNLP annotators	
A closer look at the CoNLL table: Meet the NER, POSTAG, DEPREL tags	
Searching the CoNLL table	
Stanford CoreNLP annotators	
Is there dialogue?	
Are there people and organizations and differences in gender distribution?	
Are there geographical locations?	
Are there times?	
Using WordNet: Does nature appear?	
Using WordNet: Do nouns and verbs cluster in specific classes?	
Homework 5 (due Sunday February 13, at midnight)	
Parsers and CoNLL table	
Part V (Week 6, February 15-17): From text to maps	
Using CoNLL NER information to map locations	
•	
Geocoding Visualizing time and space	20
Homework 6 (due Sunday February 20, at midnight)	
NER location and GIS maps	
•	
Part VI (Week 7, February 22-24): Narrative and the 5 Ws	
SVO Extraction & Visualization	
Stanford CoreNLP enhanced dependencies parser	
SENNA	
Stanford CoreNLP OpenIE	28

Homework 7 (due Sunday February 27, at midnight)	
Subject-Verb-Object (SVO) extractors	
Part VII (Weeks 8-9, March 1-3, March 8-10): Word N-grams and co-occurrences	
CoNLL table analyzer N-grams: What are they and what are they good for?	
Google N-grams Viewer and Culturomics	
N-grams searches in the NLP Suite	
Word co-occurrences searches	
Single words/collocations searches	
Homework 8 (due Sunday March 6, at midnight)	
Searching a corpus: CoNLL table, N-grams, co-occurrences, culturomics	
SPRING BREAK March 8-10 no classes	32
Homework 9 – NO homework due Sunday March 13 at midnight – Spring break	32
Part VIII (Week 10, March 15-17): Knowledge-graphs/Knowledge-base systems (DBpedia	
and YAGO)	
DBpedia	
YAGO	
Dictionary-based annotation	
html files	
Homework 10 (due Sunday March 20, at midnight)	
Knowledge-graphs/Knowledge-base systems (DBpedia and YAGO)	
Part IX (Weeks 11-12, March 22-24, March 29-31): The world of emotions	
Sentiment Analysis: Capturing the feelings conveyed in the writing	
WordNet	
YAGO	
ANEW	
Hedonometer	
SentiWordNet	
Stanford CoreNLP sentiment analysis annotatorVADER	
Homework 11 (due Sunday March 27, at midnight)	
Sentiment analysis	
•	
The "shape" of stories	
Data reduction algorithms: Hierarchical Clustering (HC), Singular Value Decomposition	
(SVD), Non-Negative Matrix Factorization (NMF)	
Homework 12 (due Sunday April 3, at midnight)	
The shape of stories	
Part X (Week 13 April 5-7): Dissecting your corpus via the CoNLL table	
Searching the CoNLL table for relationships between words	
Noun density and noun types	
Verb modality: Ability, possibility, permission, and obligation	
Verb tense: past, future, gerundive	
Verb voice: Active and passive verb forms	3 /

Function words ("junk" words or "stop" words): pronouns, prepositions, articles,	
conjunctions, and auxiliary verbs	37
Pronouns and Coreference resolution	
The use of function words, nominalization and passive forms as denial of agency	37
Homework 13 (due Sunday April 10, at midnight)	38
Zooming into the CoNLL table	38
Part XI (Weeks 14-15, April 12-14, April 19-21): A question of style	38
Back to the CoNLL table and what it reveals about style	38
Text readability: What grade level does a text require to be comprehensible?	38
Sentence complexity: Measuring and visualizing linguistic complexity	38
Analyzing vocabulary	38
N-grams and style	38
Using Gender Guesser for gender attribution: Who wrote this text?	38
Homework 14 (due Sunday April 17, at midnight)	40
A question of style	40
Epilogue (Week 15, April 19-21): Digital humanities: A game changer?	40
Homework 15 (due Sunday April 24, at midnight)	42
NLP tools and your corpus: The most significant findings	42

COURSE OBJECTIVES

Tools of analysis and visualization of text data

The course deals with new Natural Language Processing (NLP) tools of analysis of text data and visualization (e.g., network graphs, geographic maps). Many of these tools have been developed in conjunction with new technologies of machine learning and Artificial Intelligence aimed at large text corpora available on the web. It is these huge amounts of (mostly textual) data that offer both humanities and social sciences new avenues of research in the form of digital humanities, and where different types of data can be pulled together on a topic and displayed on the internet in very creative ways.

Learning the language of Natural Language Processing (NLP)

From sentence splitter, to tokenizer, lemmatizer, parser with its Part-of-Speech tags (POSTAG), Dependency Relations (DEPREL), Named Entity Recognition (NER), semantic trees, sentence complexity and text readability, noun and verb analysis, n-grams viewer, sentiment analysis, topic modelling, extraction of SVOs (Subject-Verb-Object), and "shape" of stories... you will learn the language of Natural Language Processing (NLP).

The course will show how to use different tools of data visualization, especially **network graphs** dealing with relationships between objects (social actors, concepts, or just words), both static and dynamic (changing with time), and **spatial maps** dealing with objects in space (and time, dynamic maps) through Geographic Information System (GIS) tools.

Big data/small data

Although the tools used in the course have been developed for big data, the course will mostly deal with small data (e.g., tens of documents) since we do not have the computing power to deal with huge amounts of data.

Visualization and a world of beauty. A game changer?

Beyond the technical aspects of data visualization, the course addresses broader questions about the impact of big data on scholarly practice. What is the relationship between macro and micro? Does it still make sense to talk about statistical outliers and their role when millions of data points (words) are now used? Are the new forms of data visualization simply descriptive? What happened to social sciences' central concern with hypothesis testing?

And if color, form, movement, in Kandinsky's view, are the distinctive weapons of art (and beauty), are the new visualization techniques – all based on color, shape, and movement –are these NLP tools a game changer in the traditional ways of displaying evidence (i.e., a table of numeric estimate values)? Does this offer a rapprochement between the humanities and science, in approaches, in techniques, perhaps even in modes of writing?

To make a long story short, we basically want to go automatically, at the click of a button...

File dis Sauch Vere foccolor Language Settings Double Marco Nun Plugies Windows ! | In the Company of the Comp

from here (a text file) to here (a map)



from here (a text file) to here (a word cloud)



... ultimately turning words into works of art? IS THIS A GAME CHANGER OF THE NEW DATA SCIENCE?

WHY SHOULD YOU TAKE THIS COURSE: LEARNING OUTCOMES

446WR fulfills the writing requirement

As the course deals mostly with automatic processing of texts, the issue of writing and style are implicitly at the core of the course: which verb voices are used (active or passive), which level of sentence complexity (as measured by different indices of sentence complexity), which semantic roles (e.g., agent and patient, experiencer, benefactor and beneficiary, messenger and receiver), which attributes (e.g., adjectives or adverbs) in conjunction with different nouns and verbs, which sentiments are expressed in sentences (negative, neutral or positive). Teaching writing is then a fundamental part of analyzing writing. The pros and cons of pure automatic analyses of texts ("distant reading" through a computer) are constantly brought up, with an **emphasis of a constant dialogue between distant reading and close reading**.

So... if a poetry course scares you... maybe this is a good option for fulfilling the writing

requirement.

Welcome to the 21st century!

Have you ever wondered how your smart phone can ask you if you want to call the number or get directions when a friend's text message has a phone number or a city in it? Have you ever wondered how that same smart phone can understand you when you talk to it, whether to ask questions or to dictate to it? And most of the time it even gets it right! This is your 21st century world, a world you are well familiar with. By taking this course, you will get a glimpse at what makes this possible.

Learning outcomes

By the end of term, you will be able to:

- 1. Understand the concepts of big data, Natural Language Processing (NLP), Artificial Intelligence, machine learning...
- 2. Use a variety of NLP tools and what they can do
- 3. Use a variety of data visualization tools, drawing geographic maps, network graphs, charts ...
- 4. Make public presentations before an audience
- 5. Write research reports

Ongoing measurement of learning outcomes

Learning outcomes will be assessed every week through weekly homework and homework rubrics.

IS THIS A COURSE FOR YOU?

No prerequisites

There are no formal prerequisites for the course, except for a general GOOD familiarity with (and lack of fears of) computers. If you do have a computer science background, of course, you will be able to do more and get more out of the course. But such background is not necessary. In fact, the course was designed with a student in mind with no such background. If you are an Apple user and do not know what the C: drive or the Program files folder is ... then, this course may be challenging at the beginning. But one of the best final papers that I have read coming out of this course was written by just such a student!

No prerequisites but... A hard course?


Perhaps. But not because there are impossibly hard homework or readings (some of them may be hard; but if you are not a computer scientist getting the gist of them is good enough). The course is demanding because there are readings and homework every week; and in order to fulfil the writing requirement (the W in Soc/Ling/QSS 446WR) you need to write at least 5 pages every week. But the rest is easy.

GUI (Graphical User Interface): HELP, Read Me, TIPS, Reminders, Videos

After all... All NLP tools in the Suite come with easy-to-use graphical user interfaces (GUI) that make your life easy, with on-line HELP, Read Me messages, reminders and extensive TIPS.

All you need to do is press buttons but... interpret results!

If you know how to do that, you are halfway there...



The introductory Graphical User Interface (GUI) to the NLP Suite

HELP, Read Me, Videos, TIPS, Reminders buttons are all at your fingertips. **Hard to screw up!**

Example of TIPS file... TIPS files, at least the longer ones, even come with a Table of Contents.



Stanford CoreNLP Parser

Download and install the NLP Suite and other software

From GitHub (https://github.com/NLP-Suite/NLP-Suite/wiki) you need to download and install the NLP Suite appropriate for your machines, Mac or Windows. You must have a free GitHub account. Please, register on GitHub if you are not already registered. Follow the instructions on the Wiki page of the GitHub NLP Suite.

Faulty results?.....

The NLP Suite will automatically install much of the software you need, in particular Python, Anaconda, the NLP Suite, and other Java components.

You will also need to download external software required to run the NLP Suite: JAVA JDK, Stanford CorNLP, SENNA, MALLET, WordNet, Gephi, Google Earth Pro

Please, read carefully all installation instruction in the wiki of the NLP Suite GitHub repository.

NLP Suite welcome GUI

Once installed, you can run the NLP Suite that will open the following welcome GUI



You need a work partner

Undergraduates in the class will work with a partner, in teams of 2 students per team. Each team will last through the semester, starting on week 2.

- 1. **graduate students** can choose to work alone and on their own data if they prefer;
- 2. **undergraduate students** need instructor's permission to work alone, only granted under special circumstances.

You are welcome to choose your own partner, otherwise, after week four we will randomly assign students to teams. And to keep honest people honest, on each homework you need to state the % contribution of each partner.

Starting week 2, each team will only submit one homework for both team members. For the first week each student will have to submit an individual homework.

You also need a corpus

What is a corpus?

A corpus is a larg(ish) collection of TEXT documents, the more the better (at least 100 documents), e.g., newspaper articles, blogs, short stories, or whatever. This text corpus will be the basis of your weekly analyses using different NLP tools and of your final paper.

What types of files do you need for your corpus (csv, pdf, docx)? Txt!!!

These texts should be in txt format (not doc, pdf, or other since NLP tools only work with txt formats). The NLP Suite has a set of functions to convert docx and pdf documents to txt.

Undergraduate students can choose to work on specific corpora and with specific partners of their choice:

- 1. Students without a selected partner and corpus will be randomly assigned corpus and partner after the add/drop period
- 2. For the first two weeks during the add/drop period, students can choose to work on any corpus for the assignments and/or alone and get full credit for their work.

And where would you get this corpus?

Option 1: Work on corpora provided in the course

We have several text corpora that you can analyze. The analyses of some of these corpora may lead to co-authored journal publications.

1. Gay men project

376 personal narratives from gay men from 37 different countries

- 2. The Harry Potter books
 - J. K. Rowling's collection of 7 Harry Potter books
- 3. US presidential speeches (https://www.presidency.ucsb.edu/)
 - a. Inaugural addresses
 - A collection of 62 inaugural addresses by US presidents (1789-2021)
 - b. State-of-the-union addresses

A collection of 234 state-of-the-union addresses by US presidents (1790-2021)

4. New York Times best-selling book reviews

Some 1300 NYT best-selling book reviews

5. Folktales

A collection of hundreds of cross-national English, German, Chinese, Arabic, and Indian folktales

Option 2: Get your own corpus

- 1. blogs
- 2. newspaper articles

- 3. US Congress bills (https://www.congress.gov/; for an easier approach, see https://www.congress.gov/search?q={%22source%22:%22legislation%22}&searchResultViewType=expanded
- 4. corporate/university mission statements
- **5. social science & history qualitative data**; see the US academic data depository of ICPSR of the University of Michigan (https://www.icpsr.umich.edu/index.html) or the British equivalent of the UK Data Service (https://www.ukdataservice.ac.uk/); the collection at Qualitative Data Repository (https://qdr.syr.edu/deposit), the Murray Research Archive at IQSS Harvard University* (https://murray.harvard.edu/dataverse)
- **6. oral history archives**; see the list provided by the Oral History Association, (http://www.oralhistory.org/centers-and-collections/)
- 7. transcribed in-depth interviews
- 8. social science journal abstracts (http://ssrn.com/en/)
- **9. song lyrics**; see, for example, the collection provided by AZlyrics (http://www.azlyrics.com/a/archive.html)
- 10. books; see the free collections at Open Library (https://openlibrary.org/) or at Hathi Trust Digital Library (https://www.hathitrust.org/); many older books are also available in Google Books (https://books.google.com/) and in other archives (e.g., The Gutenberg Project https://www.gutenberg.org/, Internet Archive https://archive.org/, The OAIster database https://www.oclc.org/oaister.en.html)
- 11. diaries & autobiographies
- 12. letters (epistolary)

NLTK, for those who know Python, has a great way for accessing various resources: https://www.nltk.org/book/ch02.html

Make sure you check the data in your corpus.

- 1. To repeat... you can only use txt-formatted utf-8 files (NLP tools only work with txt files in input).
- 2. Remove tables of contents, indices, weirdly formatted footnotes/endnotes, headers/footers, tables and figures. This material is not handled correctly by NLP tools.

Web scraping. If you are obtaining your corpus from the web, you can copy and paste documents, perhaps from different websites. However, **web scraping** may provide a more efficient solution. Web scraping is the process of automatically collecting information from the World Wide Web through specialized software programs.

1. A good, **freeware** option is **OutWit Hub**. While the full version of OutWith Hub costs around \$89, the freeware option will probably serve you well. You can download it at http://www.outwit.com/products/hub/. Another good freeware option is HTTrack (https://www.httrack.com/). Scraping requires knowledge of the data structure of each website where data are taken from. Scraping will be more efficient than human copy-and-paste if the documents to be scraped are stored under the same website (so that knowledge of only one type of data structure is required); otherwise, you may be better off by copying and pasting.

- 2. If you are a **Python** programmer, you can also use the **BeautifulSoup package** (https://www.crummy.com/software/BeautifulSoup/bs4/doc/).
- 3. If you are an **R** user you can use the **rvest package**.

When you deal with digital material, you need different tools for combining files and converting files from different formats to a TXT format (all NLP tools deal with txt files only). To convert pdf files to doc or txt you will need an external program. The NLP suite of stools that we use has a good Python conversion routine. You can also use one of the many web-based tools, such as RTF to PDF (https://online2pdf.com/convert-rtf2pdf). If your pdf file is an image file, you may need, first, to convert the image to OCR (optical character reader). Acrobat Pro will do that for you. Alas, not Acrobat Reader and Acrobat Pro is expensive. If you do not have Acrobat Pro, since you will only have to do this once, just go to any of the computer labs on campus and use Acrobat Pro to convert your pdf image files.

Weekly homework assignments

The weekly assignments, by and large, consist of analyzing text corpora. Each week, students are expected to analyze their corpora using different Natural Language Processing (NLP) tools and to write up the results of their analyses, submitting their work in the form of a Word document. This document will include figures with the results of the NLP analyses (typically, screenshots of computer output) and the students' interpretations and explanations of these figures. What do the results mean? What do they tell you about the substance of the texts? What are the limits of the tools used? On average, some pages of writing are expected every week. But the amount of writing may increase week after week as students return to the same texts using different approaches and tools, ultimately incorporating all of their analyses into one document as they approach submission of the final paper. Students are also expected to ground their analyses in the body of scholarly literature and TIPS assigned as required readings.

Homework rubrics

Each assignment is graded (0-100) and comments are provided. Weekly rubrics for the homework are also provided, detailing the scale for different points. Every week, you will know exactly what you missed! The standards of writing are repeatedly explained in class and stressed in the comments given to students. Rubrics are posted under Files on CANVAS but also posted weekly on CANVAS. Rubrics only serve as a guideline. Gross errors of interpretation of data results or of basic understanding of the tools will be marked down regardless of rubric.

GRADING

This is an intensive computer and writing course.

Grading will be based on the following items:

Participation (5%). You are expected to attend classes regularly (attendance is enforced through a sign-up sheet) and contribute to discussion.

Presentations (35%) – Starting on week 3 students or teams of students will make in-class presentation of their work. 3 presentations total will be scheduled. 10-15 minutes max in Power Point with the use of graphical displays. Presentations will cover an overview of the corpus (what is the corpus about? number of documents, of sentences per document, linguistic domain as shown by the distribution of words) and the most significant results using the tools learned by the time of the presentation (from n-grams, to topic modeling, Wrd2Vec, CoreNLP annotators – gender, normalized dates, quote – knowledge-base and dictionary annotators, SVO extractors, sentiment, style, and more... What are the pros and cons, strengths and limits of the NLP tools used? As the semester progresses and students learn more NLP tools, repeated teams' presentations are expected to provide both broader and more in-depth analyses of the corpora.

Homework (60%). You are expected to carry out weekly homework that you will upload to CANVAS. Homework assignments will involve the use of specific NLP tools applied to specific corpus data (e.g., Stanford CoreNLP, Gensim, Mallet, sentence length visualization). You will need to present screenshots of your work and, especially, interpret your results with extensive writeups. You need to answer questions such as: what does the tool allow you to do? How does it work? What are its pros and cons? How do you interpret the results? What does each tool tell you about your data? How has the tool been developed/used in a scholarly community? Each homework will be graded out of 100 points. Make sure to include:

- a. screenshots of your work;
- b. engaged references to the readings.

Expect homework to take 5 or 6 hours in a combination of computer work and writing.

The homework reports should be at least 5 pages in length, including visuals.

Late homework will be automatically penalized by subtracting 10 points, unless prior permission was granted.

Homework will be graded broadly (but not strictly) following the rubric and returned within a week of due date.

Each homework must include at the top a statement with the % contribution of each partner.

Bonus points. Students with a good programming background can get extra points by carrying out specialized programming tasks to develop specific tools. But if you are not a programmer, you can write TIPS files that we do not have (or improve files we do have).

Bonus points will be used to help students who are borderline between final grades.

More demanding programming work can also be carried out instead of some weekly homework.

Attendance to synchronous class is mandatory and enforced by checking Zoom presence. Students who cannot attend on a regular basis should contact the professor or the TA. During the online period, every class session will be recorded and made available under special circumstances. Recorded class session are strictly private and cannot be made available outside the class.

Students who are not satisfied with a grade received are welcome to ask for regrading for well-motivated reasons. The result of re-grading may be a higher grade, the same grade, or a lower grade.

HONOR CODE

The Emory University honor code applies fully to this course. When you sign an exam or submit your assignments, you are pledging to the honor code. For reference, please consult: http://catalog.college.emory.edu/academic/policies-regulations/honor-code.html

WEEKLY HOMEWORK

In homework, please, provide screenshots and extensive write-ups of your findings.

Homework submitted without screenshots will receive a ZERO grade.

Homework writeup MUST engage extensively with the appropriate scholarly literature.

Late homework will be automatically penalized by subtracting 10 points, unless prior permission was granted.

Homework will be graded broadly (but not strictly) following the rubric and returned within a week of due date.

WEEKLY TOPICS & READINGS

Required & suggested readings

The syllabus lists a number of readings, books and articles. You are responsible for the required readings only. Suggested readings are there as bibliographical references in case you want to pursue some topics further.

For the purpose of your grade, you are not expected to read suggested readings (unless, of course, you are a glutton for punishment! Although ... it is also true that the more you read, the more you know... and the better you would do in your presentations and written work).

Where will you find the readings?

All readings, including most of the suggested readings, are uploaded to CANVAS as a downloadable zip file. The readings are **not on Ereserve!!!**

Introduction (Week 1, January 11-13)

Big data and "distant reading"

Digital humanities: What is it?

File types doc, docx, rtf, txt, pdf) and what to do about it

NLP: What is it?

Preparing your corpus for "distant reading"

Becoming familiar with the suite of Java and Python NLP tools

Required readings:

NLP Suite GitHub wiki pages https://github.com/NLP-Suite/NLP-Suite/wiki

TIPS NLP Things to do with words NLP approach.pdf

Brownlee, Jason. 2020. "What Is Natural Language Processing?" retrieved 12/20/2020 https://machinelearningmastery.com/natural-language-processing/

Caliskan, Aylin, Joanna J. Bryson, Arvind Narayanan. 2017. "Semantics Derived Automatically from Language Corpora Contain Human-like Biases," *Science*, Vol. 356, pp. 183–186.

"Meet GPT-3. It Has Learned to Code (and Blog and Argue)" The New York Times, 11/25/2020.

Franzosi, Roberto. 2020. "What's in a Text? Bridging the Gap between Quality and Quantity in the Digital Era." *Quality & Quantity*, DOI 10.1007/s11135-020-01067-6.

Kirschenbaum, Matthew G. 2012. "What is Digital Humanities and What's it Doing in English Departments?" In: pp. 3-11, Matthew K. Gold (ed.), *Debates in the Digital Humanities*. Minneapolis: University of Minnesota Press.

Moretti, Franco. 2000. "Conjectures on World Literature." *New Left Review*, Vol. 54, Vol. 1, pp. 54-68.

Underwood, Ted. 2016. "Distant Reading and Recent Intellectual History." In: pp. 530-533

Video. 13 minutes. Talk by Nello Cristianini. "The Story of Don Antonio." https://youtube.com/seeapattern

Suggested readings:

Gold, Matthew K. and Lauren F. Klein (eds.), *Debates in the Digital Humanities 2016*. Minneapolis: University of Minnesota Press.

Kirschenbaum, Matthew G. 2009. "The Remaking of Reading: Data Mining and the Digital Humanities." Talk given at the 2009 National Science Foundation Symposium on the Next Generation of Data Mining and Cyber-Enabled Discovery for Innovation.

Kitchin, Rob. 2014. "Big Data, New Epistemologies and Paradigm Shifts," *Big Data & Society*, pp. 1–12.

Moretti, Franco. 2013. Distant Reading. London: Verso.

Moretti, Franco. 2005. *Graphs, Maps, Trees. Abstract Models for a Literary History*. London: Verso.

Jockers, Matthew L. and David Mimno. 2013. "Significant Themes in 19th-Century Literature," *Poetics*, Vol. 41, No. 6, pp. 750-769.

Kirschenbaum, Matthew G. 2011. "Digital Humanities Archive Fever." Plenary lecture at the Digital Humanities Summer Institute at the University of Victoria, June 2011. August 22, 2011 at 9:56 PM · https://vimeo.com/28006483

Liu, Alan Y. 2012. "The State of the Digital Humanities: A Report and a Critique." *Arts and Humanities in Higher Education*, Vol. 11, Nos. 1-2, pp. 8-41.

Liu, Alan Y. 2013. "The Meaning of the Digital Humanities." *PMLA*, Vol. 128, No. 2, pp. 409-423.

Video. 53 minutes. Talk by Nello Cristianini, "The Big-Data Revolution and its Impact on Science and Society." https://www.youtube.com/watch?v=PzicexAmycA (some words of caution on the big-data revolution...)

Digital humanities websites: Trans-Atlantic Slave Trade (http://www.slavevoyages.org) by David Eltis, Georgia Civil Rights Cold Cases (https://scholarblogs.emory.edu/emorycoldcases) by Hank Klibanoff

The Digital Scholarship Lab at the University of Richmond, http://dsl.richmond.edu/
The Yale photographic site http://photogrammar.yale.edu/ for the visualization of some 170,000 photographs from 1935 to 1945 created by the United States Farm Security Administration and Office of War Information (FSA-OWI).

Atlas of Early Printing at the University of Iowa, http://atlas.lib.uiowa.edu

Homework 1 (due Sunday January 16, at midnight)

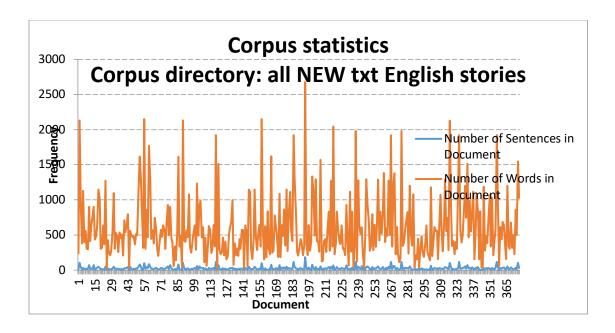
Installing NLP software for distant reading

- 1. Provide screenshots of successful installation of software on your computer.
- 2. What do those batch files in setup Mac or setup Windows do?
- 3. How can you make sure that you are always working with the most recent release of the NLP Suite on GitHub according to the GitHub wiki pages?
- 4. When you open the NLP Suite to run a specific script, the script warns you that you are missing a Python package and that you need to pip install it. You do so. Installation was successful. You run the NLP Suite again. You get the same error. Why? Where would you have gone wrong according to the GitHub wiki pages?

Part I (Week 2, January 18-20): Corpus Statistics and Words Visualization

Corpus Statistics

Get basic statistics about your corpus: number of documents, number of sentences, number of words; Ngrams

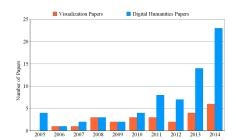


Visualization in Digital humanities Word clouds

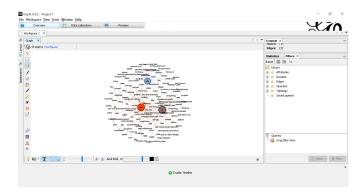


Software: Bookworm, Wordle, TagCrowd, Tagul (now renamed WordArt) and Tagxedo (Tagul and Tagxedo allow to draw word clouds in specific shapes)

Excel charts (with hover-over effects)

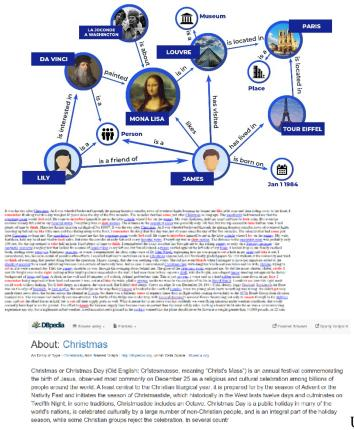


Network graphs: Mapping relations



Software: Gephi

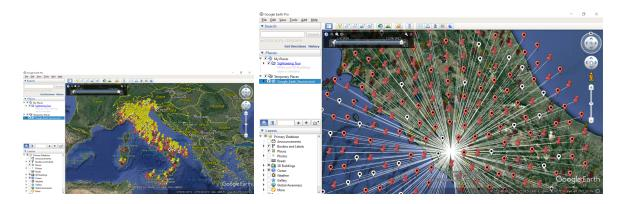
Knowledge graphs (KG) and HTML annotated files



Season, while some Christian groups reject the celebration. In several country

Using DBpedia to annotate Murphy's text and clicking on an annotated word (e.g., Christmas) in the html output to access DBpedia.

Maps: Space (and time)



Software: Google Earth Pro, Google Maps

Required readings:

TIPS_NLP_Text encoding.pdf
TIPS_NLP_Text encoding (utf-8).pdf

TIPS NLP File checker & converter & cleaner.pdf

TIPS NLP behind the whats' in your corpus and wordclouds GUIs

The 8 Best Free Word cloud Creation Tools for Teachers: http://elearningindustry.com/the-8-best-free-word-cloud-creation-tools-for-teachers

Nine free on-line word clouds generators: http://www.smashingapps.com/2011/12/15/nine-excellent-yet-free-online-word-cloud-generators.html

Goldstone, Andrew and Ted Underwood. 2014. "The Quiet Transformations of Literary Studies: What Thirteen Thousand Scholars Could Tell Us." *New Literary History*, Vol. 45, No. 3, pp. 359-384.

Heimerl, Florian, Steffen Lohmann, Simon Lange, and Thomas Ertl. 2014. "Word cloud explorer: Text analytics based on word clouds." 47th Hawaii International Conference on System Sciences. IEEE, 2014.

Jänicke, S., G. Franzini, M. F. Cheema, and G. Scheuermann. 2015. "On Close and Distant Reading in Digital Humanities: A Survey and Future Challenges." Eurographics Conference on Visualization (EuroVis), R. Borgo, F. Ganovelli, and I. Viola (Editors), *STAR – State of The Art Report*.

Liu, Shixia, Weiwei Cui, YingcaiWu, and Mengchen Liu. 2014. "A survey on information visualization: Recent advances and challenges." *Vis Comput* DOI 10.1007/s00371-013-0892-3.

Shu, Xinhuan, Jiang Wu, Xinke Wu, Hongye Liang, Weiwei Cui, Yingcai Wu, and Huamin Qu. 2020. "DancingWords: exploring animated word clouds to tell stories." *J Vis* https://doi.org/10.1007/s12650-020-00689-0

DePaolo, Concetta A. and Kelly Wilkinson. 2014. "Get Your Head into the Clouds: Using Word Clouds for Analyzing Qualitative Assessment Data." *TechTrends*, Vol. 58, No. 3, pp. 38-44.

Castella, Quim and Charles Sutton. 2013. "Word Storms: Multiples of Word Clouds for Visual Comparison of Documents." *arXiv*:1301.0503v1 [cs.IR] 3 Jan 2013.

Burch, Michael, Steffen Lohmann, Fabian Beck, Nils Rodriguez, Lorenzo Di Silvestro, Daniel Weiskopf. 2014. "RadCloud: Visualizing Multiple Texts with Merged Word Clouds." *IV '14: Proceedings of the 18th International Conference on Information Visualisation, Paris, France, IEEE, 2014.*

Buchin, Kevin, Daan Creemers, Andrea Lazzarotto, Bettina Speckmann, Jules Wulms. 2016. "Geo word clouds." 2016 IEEE Pacific Visualization Symposium (Pacific Vis.). DOI: 10.1109/PACIFICVIS.2016.7465262.

Suggested readings:

Corman, Steven R., Timothy Kuhn, Robert D. Mcphee, and Kevin J. Dooley. 2002. "Studying Complex Discursive Systems." *Human Communication Research*, 28(2):157–206. Wilkinson, Leland and Michael Friendly. 2009. "The History of the Cluster Heat Map." *The American Statistician*, Vol. 63, No. 2, pp. 179-184.

Homework 2 (due Sunday January 23, at midnight)

A basic look at a corpus via distant reading

1. What do all the scripts in the Data & File Handling Tools and Pre-Processing Tools do?



Can you think of reasons why you would need them?

- 2. What is a corpus (Latin plural corpora)? If you chose to work on your own corpus, provide a one-page description of the corpus, detailing the reasons for selecting the corpus and the hunches about what to expect from an analysis of the corpus.
- 3. What is NLP? What are "distant reading" and "digital humanities." Why distant? What are the pros and cons of distant reading?
- 4. What file types do NLP tools deal with (pdf, rtf, docx, txt)? What can you do if you have pdf files? What does it mean to have utf-8 compliant files and why is this an issue? Why can apostrophes and quote symbols give you problems? What can you do about it? Why does my csy file output look so messy?
- 5. Using the *What's in your corpus* tool, get the basic statistics of your corpus (e.g., number of documents, sentences, words, n-grams)? What do they say?
- 6. Using word clouds programs (e.g., Tagxedo, Tagul, Python WordCloud), display the words of your corpus in the various programs. What do these NLP tools applied to your corpus tell you?

Part II (Week 3, January 25-27): Topic Modeling & Word2Vec

What are the topics in your corpus? Topic modeling via Gensim and MALLET Word2Vec



Software: MALLET & Gensim

Required readings:

Franzosi, Roberto. NLP TIPS files.

Graham, Shawn, Scott Weingart and Ian Milligan. 2012. *Getting Started with Topic Modeling and MALLET*. The Programming Historian. Document available on the web at http://programminghistorian.org/lessons/topic-modeling-and-mallet

Flaounas, Ilias, Omar Ali, Thomas Lansdall-Welfare, Tijl De Bie, Nick Mosdell, Justin Lewis, and Nello Cristianini, 2013 "Research Methods in the Age of Digital Journalism: Massive-scale Automated Analysis of News: Content Topics, Style and Gender," *Digital Journalism*, Vol. 1, No. 1, pp. 102–116.

Martin, Fiona and Mark Johnson. 2015. "More Efficient Topic Modelling Through a Noun Only Approach." *Proceedings of the Australasian Language Technology Association Workshop*, pp. 111–115.

For an interesting paper on topic modeling based on Gensim and with various practical recommendations and references, see:

Micah Saxton's Capstone. *Topic Modeling Best Practices*. https://msaxton.github.io/topic-model-best-practices/

Suggested readings:

There are some great readings in this 2013 special issue of *Poetics*. Take a quick look at these articles and dive deeper in the ones that go to the heart of your interests.

Mohr, John and Petko Bogdanov (eds.). 2013. "Topic Models and the Cultural Sciences." *Poetics, special issue,* Vol. 41, No. 6, pp. 545-770.

DiMaggio, Paul, Manish Nag, and David Ble. 2013. "Exploiting Affinities between Topic Modeling and the Sociological Perspective on Culture: Application to Newspaper Coverage of U.S. Government Arts Funding," *Poetics*, Vol. 41, No. 6, pp. 570-606.

Marshall, Emily A. 2013. "Defining Population Problems: Using Topic Models for Crossnational Comparison of Disciplinary Development," *Poetics*, Vol. 41, No. 6, pp. 701-724.

McCallum, Andrew Kachites. 2002. "MALLET: A Machine Learning for Language Toolkit." http://mallet.cs.umass.edu.

McFarland, Daniel A. and Daniel Ramage, Jason Chuang, Jeffrey Heer, Christopher D. Manning, Daniel Jurafsky. 2013. "Differentiating Language Usage through Topic Models," *Poetics*, Vol. 41, No. 6, pp. 607-625.

Mikolov, Tomas, Kai Chen, Greg Corrado, and Jeffrey Dean. 2013. "Efficient Estimation of Word Representations in Vector Space." *arXiv*:1301.3781.

Miller, Ian Matthew. 2013. "Rebellion, Crime and Violence in Qing China, 1722–1911: A Topic Modeling Approach," *Poetics*, Vol. 41, No. 6, pp. 626-649.

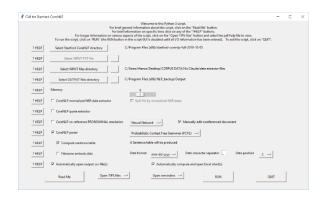
Tangherlini, Timothy R. and Peter Leonard. 2013. "Trawling in the Sea of the Great Unread: Sub-corpus Topic Modeling and Humanities Research," *Poetics*, Vol. 41, No. 6, pp. 725-749.

Video on the differences between Artificial Intelligence, Machine Learning, and Deep Learning https://www.youtube.com/watch?v=WSbgixdC9g8

Homework 3 CANCELLED (NOT due Sunday January 30, at midnight)

Part III (Week 4, February 1-3): NLP (Natural Language Processing): Basic language

Sentence splitter, tokenizer, lemmatizer, parser The Stanford CoreNLP parsers Meet the CoNLL table



Software: Stanford CoreNLP

Required readings:

Top 20 free software for Text Analysis, Text Mining, Text Analytics

http://www.predictiveanalyticstoday.com/top-free-software-for-text-analysis-text-mining-text-analytics/

Franzosi, Roberto. NLP TIPS files.

Video. 14 minutes. Talk by Nello Cristianini on Big Data ("Patterns in Media Content) https://www.youtube.com/watch?v=mmWRNRPb0W0

Suggested readings:

Take a quick look at some of these readings. Familiarize yourself with what the ready availability of digital newspaper archives would allow you to do/and how.

- Lansdall-Welfare, Thomas, Saatviga Sudhahar, James Thompson, Justin Lewis, FindMyPast Newspaper Team, and Nello Cristianini. 2017. "Content Analysis of 150 Years of British Periodicals." *Proceedings of the National Academy of Sciences (PNAS)*, PNAS, Published online January 9, 2017 E457–E465.
- Sudhahar, Saatviga, Giuseppe A. Veltri, and Nello Cristianini. 2015. "Automated Analysis of the US Presidential Elections Using Big Data and Network Analysis." *Big Data & Society*, Vol. 2, No. 1, pp. 1–28. DOI: 10.1177/2053951715572916.
- Mohr, John, Robin Wagner-Pacifici, Ronald L. Breiger, Petko Bogdanov. 2013. "Graphing the Grammar of Motives in National Security Strategies Cultural Interpretation, Automated Text Analysis and the Drama of Global Politics," *Poetics*, Vol. 41, No. 6, pp. 670-700.
- Bail, Christopher A. 2014. "The Cultural Environment: Measuring Culture with Big Data," *Theory and Society*, Vol. 43, No. 3, pp. 465-482.
- Luhn, H.P. 1959. "Keyword in Context Index for Technical Literature (KWIC Index)." Yorktown Heights, NY: IBM, Report RC 127. Also in: 1960. *American Documentation*, Vol. 11, pp. 288–295.
- Seguin, Charles. 2015 web download. "Scraping Historical Newspaper Archives: The Transformation of Public Lynching Inquiry." Sociological Theory 10:164–93.
- Light, Ryan. 2014. "From Words to Networks and Back: Digital Text, Computational Social Science, and the Case of Presidential Inaugural Addresses." *Social Currents*, Vol. 1, No. 2, pp. 111–129.
- Light, Ryan and Jeanine Cunningham. 2016. "Oracles of Peace: Topic Modeling, Cultural Opportunity, and the Nobel Peace Prize, 1902–2012." *Mobilization: An International Quarterly*, Vol. 21, No. 1, pp. 43–64.
- He, Qin. 1999. "Knowledge Discovery through Co-word Analysis." *Library Trends* 48:133–59. Discourse in the US." <a href="http://badhessian.org/2014/01/scraping-historical-newspaper-archives-the-transformation-of-public-lynching-discourse-in-the-us/Snowsill, Tristan, Ilias Flaounas, Tijl De Bie, and Nello Cristianini. 2010. "Detecting Events in a Million New York Times Articles," *Lecture Notes in Computer Science*, pp. 615-618.
- Zervanou, Kalliopi, Marten Düring, Iris Hendrickx, and Antal van den Bosch. 2014. "Documenting Social Unrest: Detecting Strikes in Historical Daily Newspapers," *Lecture Notes in Computer Science*, pp. 120-133.

Homework 4 (due Sunday February 6, at midnight) Topic modeling & Word2Vec

What topics does your corpus cover? Does topic modeling have an answer to that question for your corpus? Do Gensim and Mallet correctly categorize your corpus? Which tool performs better? In Gensim, what is the "ideal" distribution of topics in the Intertopic Distance Map (via multidimensional scaling)? In Gensim, what is the effect of varying the relevance metric λ and how do you interpret the results? What is Word2Vec?

Which words come together in a semantic space when you run Word2Vec on your corpus? What insights do you gain on your corpus from topic modeling and Word2Vec?

Part IV (Week 5, February 8-10): The CoNLL table, Named Entity Recognition (NER) and CoreNLP annotators

A closer look at the CoNLL table: Meet the NER, POSTAG, DEPREL tags Searching the CoNLL table Stanford CoreNLP annotators Is there dialogue? Are there people and organizations and differences in gender distribution?

Use CoreNLP NER annotator and gender annotator, and the names databases

Are there geographical locations?

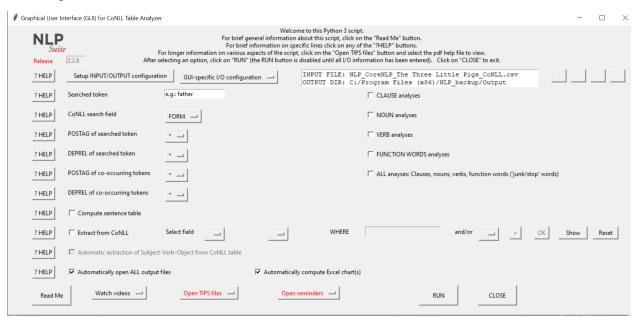
Use CoreNLP NER annotator to extract geocodable locations (COUNTRY, STATE OR PROVINCE, CITY) and other locations (LOCATION)

Use WordNet to get lists of both proper geographic locations and improper locations (kitchen)

Are there times?

Use CoreNLP NER normalized time annotator to extract standardized temporal expressions.

Zooming in



Using WordNet: Does nature appear?

Use WordNet (noun synsets plant, animal; verb synset weather) to get listings of animals, plants, and weather)

Using WordNet: Do nouns and verbs cluster in specific classes?

Use WordNet to aggregate verbs and nouns in your corpus and compute frequency distributions of classes.

Required readings:

Franzosi, Roberto. NLP TIPS files.

Homework 5 (due Sunday February 13, at midnight)

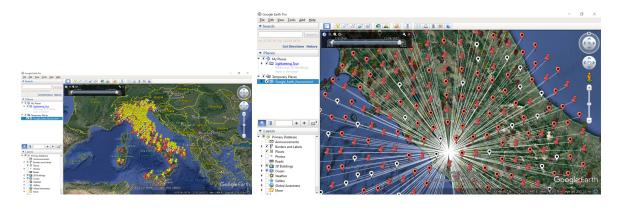
CoreNLP parsers and annotators

Run the **Stanford CoreNLP** on your corpus to produce the CoNLL table and provide a two-page description of your results with separate screenshots of results. **Do not merge the files in your corpus before parsing. The parser will identify the different files in the CoNLL table.** What does the CoNLL table tell you? What are the various fields? Make sure to define the terms Form, lemma, POSTAG, DEPREL, NER. Use the CoNLL table analyzer to address "meaningful" questions about significant words and word relations in your corpus (e.g., which adjectives are used for which nouns). What significant questions about your corpus do these NLP tools allow you to answer? What do the various CoreNLP annotators tell you about your corpus?

Part V (Week 6, February 15-17): From text to maps

Using CoNLL NER information to map locations Geocoding Visualizing time and space





Software: Carto, Google Earth Pro, QGIS, Tableau, TimeMapper, GeoNames, OpenStreetMap

Required readings:

Franzosi, Roberto. Geocoding TIPS files.

Graham, Mark and Taylor Shelton. 2013. "Geography and the Future of Big Data, Big Data and the Future of Geography." *Dialogues in Human Geography*, Vol. 3, No. 3, pp. 255–261.

Lewis, Peirce. 1985. "Beyond Description." Annals of the Association of American Geographers, Vol. 75, No. 4, pp. 465-478. Yuan, May. 2010. "Mapping Text". In: pp. 109-123, David J. Bodenhamer, John Corrigan, and Trevor M. Harris (eds.), The Spatial Humanities: GIS and the Future of Humanities Scholarship. Bloomington, IN: Indiana University Press.

Suggested readings:

Basso, Keith H. 1988. "'Speaking with Names': Language and Landscape among the Western Apache." *Cultural Anthropology*, Vol. 3, No.2, pp. 99-130.

Corrigan, John. 2010. "Qualitative GIS and Emergent Semantics". In: pp. 76-88, David J. Bodenhamer, John Corrigan, and Trevor M. Harris (eds.), The Spatial Humanities: GIS and the Future of Humanities Scholarship. Bloomington, IN: Indiana University Press.

Gregory, Ian, Christopher Donaldson, Patricia Murrieta-Flores, and Paul Rayson. 2015. "Geoparsing, GIS, and Textual Analysis: Current Developments in Spatial Humanities Research." *International Journal of Humanities and Arts Computing*, Vol. 9, No. 1, pp. 1–14.

Jessop, Martyn. 2008. "The Inhibition of Geographical Information in Digital Humanities Scholarship." *Literary and Linguistic Computing*, Vol. 23, No. 1, pp. 39-50.

Kitchin, Rob. 2013. "Big Data and Human Geography: Opportunities, Challenges and Risks." *Dialogues in Human Geography*, Vol. 3, No. 3, p. 262–267.

Massey, Doreen. 2005. For Space. Thousand Oaks, CA: Sage.

Ó Murchú T. and S. Lawless. 2014. "The Problem of Time and Space: The Difficulties in Visualising Spatiotemporal Change in Historical Data." In *Proceedings of the Digital Humanities*. (2014). 7, 8, 12.

Rosenberg, Daniel and Anthony Grafton. 2010. *Cartographies of Time*. New York, Princeton Architectural Press.

Yuan, May. 2014. "Temporal GIS for Historical Research." In: pp. 45-55, A. Crespo Solana (ed.), Spatio-Temporal Narratives: Historical GIS and the Study of Global Trading Networks. Newcastle upon Tyne, UK: Cambridge Scholars Publishing.

Check out some cool mapping sites

http://www.radicalcartography.net/
http://selfiecitv.net/

http://www.floatingsheep.org/

http://dsl.richmond.edu/

http://photogrammar.yale.edu/ http://atlas.lib.uiowa.edu

Homework 6 (due Sunday February 20, at midnight)

NER location and GIS maps

Using the NER information of your corpus (if your corpus contains locations; use Professor Dumbass story in the sampleData subfolder of NLP if there are no locations in you corpus), extract location information, geocode locations and map them using Google Earth Pro and Google Maps for heatmaps using the script GIS_main.py. What is the difference between the two types of maps? What kind of information do you need to draw dynamic GIS maps? How can you make your maps more beautiful, more vivid, following geographer Peirce Lewis's recommendations (1985)?

Part VI (Week 7, February 22-24): Narrative and the 5 Ws

The 5 Ws of Narrative: Who does What, When, Where, and Why

SVO Extraction & Visualization
Stanford CoreNLP enhanced dependencies parser
SENNA
Stanford CoreNLP OpenIE



Computer scientists are coming closer to finding automated solutions to extracting the "who, what, when, where, why, and how" of narrative. It will not be long before they will put social scientists out of their miseries of manual coding!

Required readings:

Franzosi, Roberto. NLP TIPS files.

Franzosi, Roberto. 2012. "On Quantitative Narrative Analysis." In: pp. 75-98, James A. Holstein and Jaber F. Gubrium (eds.), *Varieties of Narrative Analysis*. Thousand Oaks, CA: Sage. Franzosi, Roberto, Wenqin Dong, Ziyang Hu, and Gabriel Wang. 2020. "*Automatic Information Extraction of the Narrative Elements Who, What, When, and Where*." Paper under journal review.

- Lansdall-Welfare, Thomas and Nello Cristianini. 2020. "History Playground: A Tool for Discovering Temporal Trends in Massive Textual Corpora". *Digital Scholarship in the Humanities*, Vol. 35, No. 2, pp. 327-341. http://playground.enm.bris.ac.uk
- John, Markus, Steffen Lohmann, Steffen Koch, Michael Wörner, and Thomas Ertl. 2016. "Visual Analysis of Character and Plot Information Extracted from Narrative Text." In: pp. 220-241, Braz, José February, Nadia Magnenat-Thalmann, Paul Richard, Lars Linsen, Alexandru Telea, Sebastiano Battiato, Francisco Imai (Eds.). Computer Vision, Imaging and Computer Graphics Theory and Applications 11th International Joint Conference, VISIGRAPP 2016 Rome, Italy, 27–29, 2016. Cham, Switzerland: Springer.

Suggested readings:

- Chambers, Nathanael and Dan Jurafsky. 2010. "A Database of Narrative Schemas." In *Proceedings of LREC-2010*, Palo Alto, CA, USA, 2010.
- Del Corro, Luciano and Rainer Gemulla. 2013. "ClausIE: Clause-Based Open Information Extraction." Proceeding WWW '13 *Proceedings of the 22nd international conference on World Wide Web*, pp. 355-366, Rio de Janeiro, Brazil May 13-17, 2013.
- Finlayason, Mark Alan. 2012. *Learning Narrative Structure from Annotated Folktales*. PhD thesis, Department of Electrical Engineering and Computer Science, Massachusetts Institute of Technology.
- John, Markus, Martin Baumann, David Schuetz, Steffen Koch, and Thomas Ertl. 2019. "A Visual Approach for the Comparative Analysis of Character Networks in Narrative Texts," 2019 IEEE Pacific Visualization Symposium (Pacific Vis), Bangkok, Thailand, 2019, pp. 247-256.
- Ó Murchú, Tomás and Séamus Lawless. 2014. "The Problem of Time and Space: The Difficulties in Visualising Spatiotemporal Change in Historical Data." In *Proceedings of the Digital Humanities*. 7, 8, 12.

(found under Murchú or zip will not zip)

- Lendvail, Piroska, Thierry Declerck, Sándor Darányi, Pablo Gervás, Raquel Hervás, Scott Malec, and Federico Peinado. 2010. "Integration of Linguistic Markup into Semantic Models of Folk Narratives: The Fairy Tale Use Case," *Proceedings of the Seventh conference on International Language Resources and Evaluation, European Language Resources Association (ELRA)*.
- Palmer, Martha and Daniel Gildea. 2004. "The Proposition Bank: An Annotated Corpus of Semantic Roles." *Computational Linguistics*, Vol. 20, No. 10, pp. 1-33.
- Palmer, Martha. 2008. Propbank, A corpus annotated with semantic roles." http://verbs.colorado.edu/~mpalmer/dossier/HindiIntro.pdf
- Scott Malec, Sándor Darányi, Trevor Cohen, and Dominic Widdows. [no date]. "Landing Propp in Interaction Space: First Steps toward Scalable Open Domain Narrative Analysis with Predication-based Semantic Indexing."
- Sudhahar, Saatviga, Gianluca De Fazio, Roberto Franzosi, and Nello Cristianini. 2015. "Network Analysis of Narrative Content in Large Corpora," *Natural Language Engineering*, Vol. 21, No. 1, pp. 81-112.
- Sudhahar, Saatviga and Nello Cristianini. 2013. "Automated Analysis of Narrative Content for Digital Humanities," *International Journal of Advanced Computer Science*, Vol. 3, No. 9, Pp. 440-447.
- Sudhahar, Saatviga, Thomas Lansdall-Welfare, Ilias Flaounas, and Nello Cristianini. 2012. "Quantitative Narrative Analysis of US Elections in International News Media." The

Internet, Policy & Politics Conferences, Oxford Internet Institute, University of Oxford. http://ipp.oii.ox.ac.uk/2012/programme-2012/track-a-politics/panel-5a-topics-memes-and-sentiment/saatviga-sudhahar-thomas-lansdall

Hanna, Alex. 2017. "MPEDS: Automating the Generation of Protest Event Data." SocArXiv Preprints. https://osf.io/preprints/socarxiv/xuqmv/ DOI 10.31235/osf.io/xuqmv.

UzZaman, Naushad, Hector Llorens, Leon Derczynski, Marc Verhagen, James Allen, and James Pustejovsky. 2013. "SemEval-2013 Task 1: TEMPEVAL-3: Evaluating Time Expressions, Events, and Temporal Relations." Second Joint Conference on Lexical and Computational Semantics (*SEM), Volume 2: Seventh International Workshop on Semantic Evaluation (SemEval 2013), pages 1–9, Atlanta, Georgia, June 14-15, 2013.

Zhang, Han and Jennifer Pan. 2019. "CASM: A Deep-Learning Approach for Identifying Collective Action Events with Text and Image Data from Social Media." *Sociological Methodology*, Vol. 49, No. 1, pp. 1–57.

Homework 7 (due Sunday February 27, at midnight)

Subject-Verb-Object (SVO) extractors

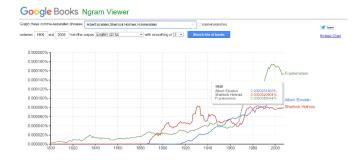
Using the SVO extractor tool (SVO_main.py), analyze your corpus to extract the Who, the What, the When and Where of narrative. Do three algorithms available in the NLP Suite for SVO extraction provide similar/different results? In which way? Run the SVO tools with and without coreference resolution (via Stanford CoreNLP). What difference does it make? Finally, if you run the coreference resolution of The Tree Little Pigs story that you will find in the NLP\lib\sampleData subdirecory how does CoreNLP coref do? Can you use the manual coref resolution GUI to resolve those cases not dealt with (or poorly dealt with) automatically?

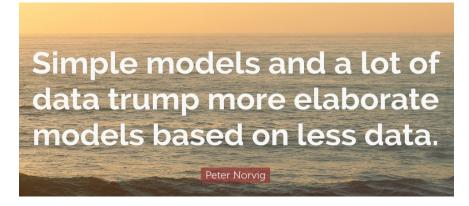
Part VII (Weeks 8-9, March 1-3, March 8-10): Word N-grams and co-occurrences

Week 8: March 1-3

CoNLL table analyzer
N-grams: What are they and what are they good for?
Google N-grams Viewer and Culturomics
N-grams searches in the NLP Suite
Word co-occurrences searches
Single words/collocations searches

Software: Stanford CoreNLP, Google Ngram Viewer





Required readings:

Franzosi, Roberto. NLP TIPS files.

Become familiar with the basic language of culturomics!

Video. 14 minutes. Ted Talk by Erez Lieberman Aiden and Jean-Baptiste Michel, 2011, "A picture is worth 500 billion words". https://www.youtube.com/watch?v=WtJ50v7qByE&t=19s

Anderson, Chris. 2008. "The end of theory: The data deluge makes the scientific method obsolete." *Wired Magazine*, Vol. 16, No. 7,

Available at http://www.wired.com/science/discoveries/magazine/16-07/pb theory

Kumar. Prachi. 2017. "An Introduction to N-grams: What Are They and Why Do We Need Them?" *XRDS*, *ACM's magazine for students*. Available at https://blog.xrds.acm.org/2017/10/introduction-n-grams-need/

Mazzocchi, Fulvio. 2015. "Could Big Data be the End of Theory in Science?" *EMBO Reports*, Vol. 16, No. 10, pp. 1250-1255. doi:10.15252/embr.201541001.

Michel, Jean-Baptiste and Erez Lieberman Aiden. 2011. "What we learned from 5 million books". https://www.ted.com/talks/what_we_learned_from_5_million_books?language=en

Suggested readings:

De Marneffe, Marie-Catherine, and Christopher D. Manning. 2008. *Stanford typed dependencies manual*. Technical report, Stanford University, 2008.

Michel, Jean-Baptiste, Yuan Kui Shen, Aviva Presser Aiden, Adrian Veres, Matthew K. Gray, The Google Books Team, Joseph P. Pickett, Dale Hoiberg, Dan Clancy, Peter Norvig, Jon Orwant, Steven Pinker, Martin A. Nowak, and Erez Lieberman Aiden. 2011. "Quantitative

Analysis of Culture Using Millions of Digitized Books." *Science*, 14 January 2011, Vol. 331, pp. 176-182.

Letcher, David W. 2011. "Cultoromics: A New Way to See Temporal Changes in the Prevalence of Words and Phrases." *American Institute of Higher Education 6th International Conference Proceedings*. Vol. 4, No.1, pp. 228-236.

Leetaru, Kalev H. 2011. "Culturomics 2.0: Forecasting Large-scale Human Behavior Using Global News Media Tone in Time and Space." *First Monday*, Vol. 16, No. 9 (on-line journal).

Nunberg, Geoffrey. 2009. "Google's Book Search: A Disaster for Scholars." *The Chronicle of Higher Education*, August 31, 2009.

Schwartz, Tim. 2011. "Culturomics Periodicals Gauge Culture's Pulse." *Science*, Vol. 332, 1 April 2011, p. 35-36.

Jurafsky, Daniel and James H. Martin. 2020. "N-gram Language Models." *Speech and Language Processing*. Available online at https://web.stanford.edu/~jurafsky/slp3/

Homework 8 (due Sunday March 6, at midnight)

Searching a corpus: CoNLL table, N-grams, co-occurrences, culturomics

Write a five-page report on the results of the SEARCH TOOLS encountered this week and applied to your corpus (N-Grams and Co-Occurrences Viewer). Do these tools give you more mileage than the CoNLL table analyzer searches? Make sure to define such terms as N-Grams, and word co-occurrences and, again, to address "meaningful" questions about significant words and word relations in your corpus. What are the differences between Google Ngram Viewer and the Java tool in the NLP Suite? Why would you want to duplicate routines? What does culturomics mean and what are the pros and cons of culturomics? Can Big Data and the hype of culturomics lead to the end of theory?

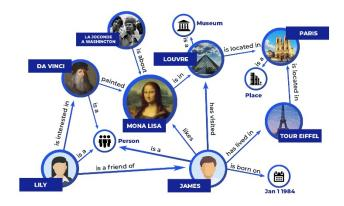
Week 9: March 8-10

SPRING BREAK March 8-10 no classes

Homework 9 – NO homework due Sunday March 13 at midnight – Spring break

Part VIII (Week 10, March 15-17): Knowledge-graphs/Knowledge-base systems (DBpedia and YAGO)

DBpedia YAGO Dictionary-based annotation html files



Required readings:

Franzosi, Roberto. NLP TIPS files.

Huet, Thomas, Joanna Biega, and Fabian M. Suchanek. 2013. "Mining History with Le Monde." *ACM 978-1-4503-2411-3/13/10* http://dx.doi.org/10.1145/2509558.2509567

Ringler, Daniel and Heiko Paulheim. 2017. "One Knowledge Graph to Rule Them All? Analyzing the Differences Between DBpedia, YAGO, Wikidata & co." In: Kern-Isberner G., Fürnkranz J., Thimm M. (eds) KI 2017: Advances in Artificial Intelligence. KI 2017. Lecture Notes in Computer Science, vol 10505. Springer, Cham. https://doi.org/10.1007/978-3-319-67190-1 33.

Suggested readings:

Lehmann, Jens, Robert Isele, Max Jakob, Anja Jentzsch, Dimitris Kontokostas, Pablo N. Mendesf, Sebastian Hellmann, Mohamed Morsey, Patrick van Kleef, Soren Auer, and Christian Bizer. 2012. "DBpedia – A Large-scale, Multilingual Knowledge Base Extracted from Wikipedia." *Semantic Web*, Vol. 1, pp. 1–5.

Suchanek, Fabian M. Gjergji Kasneci, and Gerhard Weikum. 2008. "Yago: A Large Ontology from Wikipedia and WordNet." *Journal of Web Semantics: Science, Services and Agents on the World Wide Web*. Vol. 6, pp. 203-217.

Homework 10 (due Sunday March 20, at midnight)

Knowledge-graphs/Knowledge-base systems (DBpedia and YAGO)

Using the DBpedia, YAGO, and dictionary script, how can you use the tools to extract information from your corpus? What do the results tell you? Why would you want to use a dictionary to annotate your corpus?

Part IX (Weeks 11-12, March 22-24, March 29-31): The world of emotions

Week 11: March 22-24

The words of emotions

You can use WordNet to get lists of all nouns (*feeling* WordNet noun class) and all verbs (*emotion* WordNet verb class) of emotions in the English language.

You can use the YAGO annotator (*Emotion* YAGO class) to get lists of words of emotion found in your specific corpus.

The rhetoric of emotions: punctuation and repetition

The use of question marks and exclamation marks which contribute to the rhetorical figures of speech of pathos. And so does repetition, as part of a figure of amplification.

Sentiment Analysis: Capturing the feelings conveyed in the writing WordNet
YAGO
ANEW
Hedonometer
SentiWordNet
Stanford CoreNLP sentiment analysis annotator
VADER

Required readings:

Franzosi, Roberto and Stefania Vicari. 2018. "What's in a Text? Answers from Frame Analysis and Rhetoric for Measuring Meaning Systems and Argumentative Structures." Joint author with Stefania Vicari. *Rhetorica*, Vol. 36, No. 4, pp. 393–429.

Franzosi, Roberto. TIPS_NLP_Things to do with words Rhetorical analysis Tropes and Figures.pdf

Video. Talk by Min Song on Sentiment Analysis. https://www.coursera.org/learn/text-mining-analytics/lecture/5RwtX/5-6-how-to-do-sentiment-analysis-with-sentiwordnet

Hills, Thomas T. and James S. Adelman. 2015. "Recent Evolution of Learnability in American English from 1800 to 2000." *Cognition*, Vol. 143, pp. 87–92.

Hills, Thomas, Eugenio Proto, and Daniel Sgroi. 2015. "Historical Analysis of National Subjective Wellbeing Using Millions of Digitized Books." *IZA (Forschungsinstitut zur Zukunft der Arbeit/Institute for the Study of Labor)*, Discussion Paper No. 9195, pp. 1-25.

Reagan, Andrew J., Christopher M. Danforth, Brian Tivnan, Jake Ryland Williams, Peter Sheridan Dodds. 2016. "Benchmarking sentiment analysis methods for large-scale texts: A case for using continuum-scored words and word shift graphs." Download from https://arxiv.org/abs/1512.00531.

Ribeiro, Filipe N., Matheus Araújo, Pollyanna Gonçalves, Marcos André Gonçalves, and Fabrício Benevenuto. 2016. "Sentibench-A Benchmark Comparison of State-of-the-Practice Sentiment Analysis Methods." *EPJ Data Science*, Vol. 5, No. 1, pp. 1-29.

Suggested readings:

You can download SentiWordNet at http://sentiwordnet.isti.cnr.it/

- Baccianella, Stefano, Andrea Esuli, and Fabrizio Sebastiani. 2010. SENTIWORDNET 3.0: An Enhanced Lexical Resource for Sentiment Analysis and Opinion Mining. Istituto di Scienza e Tecnologie dell'Informazione Consiglio Nazionale delle Ricerche. Pisa, IT.
- Bradley, Margaret M. and Peter J. Lang. 1999. *Affective Norms for English Words (ANEW): Instruction Manual and Affective Ratings*. NIMH Center for the Study of Emotion and Attention. Technical Report C-1, The Center for Research in Psychophysiology, University of Florida.
- Dodds, Peter Sheridan and Christopher M. Danforth. 2010. "Measuring the Happiness of Large-Scale Written Expression: Songs, Blogs, and Presidents." *Journal of Happiness Studies*, Vol. 11, pp. 441–456.
- Esuli, Andrea and Fabrizio Sebastiani. 2006. "SENTIWORDNET: A Publicly Available Lexical Resource for Opinion Mining." In: pp. 417–422. *Proceedings of the 5th Conference on Language Resources and Evaluation (LREC'06)*, Genova, IT.
- Franzosi, Roberto. 2017. "Introduction." In: pp. 1-16, Roberto Franzosi (ed.). *Tropes and Figures. Landmark Essays.* New York: Routledge.
- Nguyen, Thin, Dinh Phung, Brett Adams, Truyen Tran, and Svetha Venkatesh. 2010. "Classification and Pattern Discovery of Mood in Weblogs." In: pp. 283–290, M. J. Zaki et al. (Eds.): PAKDD 2010, Part II, LNAI 6119, Berlin: Springer-Verlag.
- Socher, Richard, Alex Perelygin, Jean Y. Wu, Jason Chuang, Christopher D. Manning, Andrew Y. Ng, and Christopher Potts. 2013. "Recursive Deep Models for Semantic Compositionality Over a Sentiment Treebank." *Conference on Empirical Methods in Natural Language Processing (EMNLP 2013)*.
- Warriner, Amy Beth, Victor Kuperman, and Marc Brysbaert. "Norms of Valence, Arousal, and Dominance for 13,915 English Lemmas." 2013. *Behavior Research Methods*. Advance Online Publication. DOI: 10.3758/s13428-012-0314-x. [PubMed]

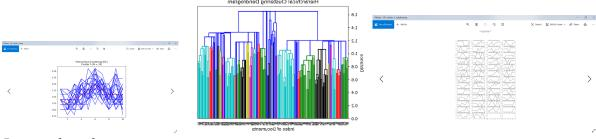
Homework 11 (due Sunday March 27, at midnight) Sentiment analysis

Focusing on the vocabulary and rhetoric of emotions, what does your corpus tell you about emotions? What about Sentiment Analysis? Using the sentiment_analysis_main.py script run the various Sentiment Analysis algorithms. What do the results tell you about the sentiments expressed in your corpus? Which Sentiment Analysis algorithm produces the best results on your corpus?

Week 12: March 29-31

The "shape" of stories

Data reduction algorithms: Hierarchical Clustering (HC), Singular Value
Decomposition (SVD), Non-Negative Matrix Factorization (NMF)



Required readings:

Franzosi, Roberto. NLP TIPS files.

Reagan, Andrew J., Lewis Mitchell, Dilan Kiley, Christopher M. Danforth, and Peter Sheridan Dodds. 2016. "The Emotional Arcs of Stories Are Dominated by Six Basic Shapes". *EPJ Data Science*, Vol. 5, No. 31, pp. 1-12.

Burrows, J.F. 1987. "Word-Patterns and Story-Shapes: The Statistical Analysis of Narrative Style." *Literary and Linguistic Computing*, Vol. 2, No. 2, pp. 61-70.

Video. Vonnegut, Kurt. https://www.youtube.com/watch?v=oP3c1h8v2ZQ

Suggested readings:

Vonnegut, Kurt. 2005. "Here is a Lesson in Creative Writing." In: pp. 23-28, Kurt Vonnegut, *A Man Without a Country. Edited by Daniel Simon*. New York: Seven Stories Press.

Homework 12 (due Sunday April 3, at midnight)

The shape of stories

According to Kurt Vonnegut stories have "shape" (https://www.youtube.com/watch?v=oP3c1h8v2ZQ). Does the NLP "shape of stories" tool (shape of stories main.py) applied to your corpus support that claim?

Part X (Week 13 April 5-7): Dissecting your corpus via the CoNLL table

	_		×
Welcome to this Python 3 script. Welcome to this Python 3 script. Welcome to this Python 3 script. For brief general information about this script, click on the "Read Me" button. For brief information on specific lines click on any of the "?HELP" buttons. For longer information on various aspects of the script, click on the "Open TIPS files" button and select the pdf help file to view. Release 2.2.6 After selecting an option, click on "RUN" (the RUN button is disabled until all I/O information has been entered). Click on "CLOSE" to exit.			
Setup INPUT/OUTPUT configuration GUI-specific I/O configuration INPUT FILE: NLP_CoreNLP_The Three Little Pigs_CoNLL.csv OUTPUT DIR: C:/Program Files (x86)/NLP_backup/Output			
? HELP Searched token e.g.: father □ CLAUSE analyses			
? HELP CoNLL search field FORM —			
? HELP POSTAG of searched token •			
? HELP DEPREL of searched token •			
? HELP POSTAG of co-occurring tokens • 🔟	op' words)		
? HELP DEPREL of co-occurring tokens •			
? HELP			
? HELP	OK Show	Reset	
? HELP Automatic extraction of Subject-Verb-Object from CoNLL table			
? HELP ✓ Automatically open ALL output files ✓ Automatically compute Excel chart(s)			
Read Me Watch videos - Open TIPS files - Open reminders - RUN CLOSE			

Searching the CoNLL table for relationships between words

Noun density and noun types

Verb modality: Ability, possibility, permission, and obligation

Verb tense: past, future, gerundive

Verb voice: Active and passive verb forms

Function words ("junk" words or "stop" words): pronouns, prepositions, articles,

conjunctions, and auxiliary verbs

Pronouns and Coreference resolution

The use of function words, nominalization and passive forms as denial of agency

Software: Stanford CoreNLP, WordNet

Required readings:

Franzosi, Roberto. NLP TIPS files.

Bonyadi, Alireza. 2011. "Linguistic Manifestations of Modality in Newspaper." *International Journal of Linguistics*, Vol. 3, No. 1, E30.

Franzosi, Roberto, Gianluca De Fazio, and Stefania Vicari. 2012. "Ways of Measuring Agency and Action: An Application of Quantitative Narrative Analysis to Lynchings in Georgia (1875-1930)." In: pp. 1-41, Tim Liao (ed.), *Sociological Methodology*, Vol. 42.

Moretti, Franco and Dominique Pestre. 2015. "BANKSPEAK: The Language of World Bank Reports." *New Left Review*, Vol. 92, pp. 75-99. Moretti

Chung, Cindy and James Pennebaker. 2007. "The Psychological Functions of Function Words." In: pp. 343-359, Klaus Fiedler (Ed.), Social Communication, New York: Psychology Press.

Pennebaker, James W., Matthias R. Mehl, and Kate G. Niederhoffer. 2003. "Psychological Aspects of Natural Language Use: Our Words, Our Selves." Annual Review of Psychology, Vol. 54, pp. 547–77.

Suggested readings:

- Newman, Matthew L, James W. Pennebaker, Diane S. Berry, and Jane M. Richards. 2003. "Lying Words: Predicting Deception from Linguistic Styles." Personality and Social Psychology Bulletin, Vol. 29 No. 5, pp. 665-675.
- Flood, Barbara J. 1999. "Historical Note: The Start of a Stop List at Biological Abstracts." *Journal of the American Society for Information Science*, Vol. 50, No. 12, p. 1066.
- Luhn, H.P. 1959. "Keyword in Context Index for Technical Literature (KWIC Index)." Yorktown Heights, NY: IBM, Report RC 127. Also in: 1960. *American Documentation*, Vol. 11, pp. 288–295.
- Parkins, P. V. 1963. "Approaches to vocabulary management in permuted title indexing of Biological Abstracts." In" *Automation and Scientific Communication Part 1, Proceedings of the 26th Annual Meeting of the American Documentation Institute*, pp. 27–28, Washington, DC: ADI.

For an excellent socio-linguistic use of Pennebaker's work on function words, see: Danescu-Niculescu-Mizil, Christian, Lilian Lee, Bo Pang, Jon Kleinberg. 2012. "Echoes of Power: Language Effects and Power Differences in Social Interaction." *Proc. 21st Int. Conf. World Wide Web*, Apr. 16–20, pp. 699–708. New York: Assoc. Comput. Mach.

Homework 13 (due Sunday April 10, at midnight)

Zooming into the CoNLL table

Using the CoNLL table analyzer analyze your corpus in terms of Noun characteristics, Verb modality, Verb tense, Verb voice. What do these terms mean? What did Moretti and Pestre (2015) get out of simple noun and verb statistics? How can you aggregate nouns and verbs using WordNet (WordNet _main.py)? Which WordNet verb categories (top verb synsets) are affected by auxiliaries? What do the results tell you about your corpus? Using the nominalization tool (nominalization_main.py), get a frequency distribution of nominalized verbs. What do the numbers tell you? What do Franzosi et al. (2012) say about nominalization, verb voice, and agency?

Some 300 words are the most frequently words used in the English language. This set of words are often called "junk words" or "stop words": pronouns, prepositions, articles, conjunctions, and auxiliary verbs. Does your corpus comply to this frequency distribution of words? These words are routinely discarded in computational linguistics analyses. But what do Pennebaker et al. say about pronouns?

Part XI (Weeks 14-15, April 12-14, April 19-21): A question of style

Week 14: April 12-14

Back to the CoNLL table and what it reveals about style
Text readability: What grade level does a text require to be comprehensible?
Sentence complexity: Measuring and visualizing linguistic complexity
Analyzing vocabulary
N-grams and style
Using Gender Guesser for gender attribution: Who wrote this text?

Required readings:

- Gender Guesser http://www.hackerfactor.com/GenderGuesser.php#About
- Jautze, Kim, Corina Koolen, Andreas van Cranenburgh, and Hayco de Jong. 2013. "From high heels to weed attics: a syntactic investigation of chick lit and literature." *Proceedings of the Second Workshop on Computational Linguistics for Literature*, pp. 72–81, Atlanta, Georgia, June 14, 2013.
- Pennebaker, James W. and Laura A. King. 1999. "Linguistic Styles Language Use as an Individual Difference," *Journal of Personality and Social Psychology*, Vol. 77, No.6, pp. 1296-1312.

Suggested readings:

- Pakhomov, Serguei, Dustin Chacon, Mark Wicklund, and Jeanette Gundel. 2011. "Computerized assessment of syntactic complexity in Alzheimer's disease: a case study of Iris Murdoch's writing". *Behavior Research Methods*, Vol. 43, No. 1, pp. 136–144.
- Eder, Maciej, Jan Rybicki, and Mike Kestemont. 2016. "Stylometry with R: A Package for Computational Text Analysis." *The R Journal*, Vol. 8, No. 1.
- Argamon, Shlomo, Moshe Koppel, Jonathan Fine, and Anat Rachel Shimoni. 2003a. "Gender, Genre, and Writing Style in Formal Written Texts," *Text*, Vol. 23, No. 3, pp. 321–346.
- Kestemont, Mike. 2014. "Function Words in Authorship Attribution: From Black Magic to Theory?" *Proceedings of the 3rd Workshop on Computational Linguistics for Literature (CLFL)*, pp. 59–66, Gothenburg, Sweden, April 2014. Association for Computational Linguistics.
- Polio, Charlene and Hyung-Jo Yoon. 2018. "The reliability and validity of automated tools for examining variation in syntactic complexity across genres." *International Journal of Applied Linguistics*, Vol. 28, pp. 165-188.
- Roark, Brian, Margaret Mitchell, John-Paul Hosom, Kristy Hollingshead, and Jeffrey Kaye. 2011. "Spoken Language Derived Measures for Detecting Mild Cognitive Impairment." *IEEE Transactions on Audio, Speech, and Language Processing*, Vol. 19, No. 7, pp. 2081-2090.
- Tabata, Tomoji. 1995. "Narrative Style and the Frequencies of Very Common Words: A Corpus-Based Approach to Dickens's First Person and Third Person Narratives." *English Corpus Studies*, No. 2, pp. 91-109.
- Frazier, Lyn 1985. "Syntactic Complexity." In: pp. 129-189, D. R. Dowty, L. Karttunen, and A. M. Zwicky (Eds.), *Natural Language Parsing: Psychological, Computation, and Theoretical Perspectives*. Cambridge: Cambridge University Press.
- Yngve, Victor 1960. "A model and a hypothesis for language structure." *Proceedings of the American Philosophical Society*, Vol. 104, No. 5, pp. 444-466.
- Brysbaert, Marc, Amy Beth Warriner, and Victor Kuperman. 2013. "Concreteness Ratings for 40 Thousand Generally Known English Word Lemmas". *Behavior Research Methods*, Vol. 46, pp. 904–911.

For a state-of-the-art review of authorship attribution, see

Neal, Tempestt, Kalaivani Sundararajan, Aneez Fatima, Yiming Yan, Yingfei Xiang, and Damon Woodard. 2017. "Surveying Stylometry Techniques and Applications." *ACM Computing Surveys*, Vol. 50, No. 6, pp. 86:1–86:36, November.

Burrows, J.F. 1987. Computation into Criticism: A Study of Jane Austen's Novels and an Experiment in Method. Clarendon Press; Oxford University Press.

Juola, Patrick. 2013. "Rowling and "Galbraith": An Authorial Analysis." URL http://languagelog.ldc.upenn.edu/nll/?p=5315.

Homework 14 (due Sunday April 17, at midnight)

A question of style

Take a closer look at the writing style of your corpus. Using a variety of tools meant to detect style (easily grouped together under the script style_analysis_main.py), analyze your corpus for text readability (at what grade level is your text written?) and sentence complexity. How do character and word n-grams affect style? How do pronouns, nouns, verbs, affect style? Are there gender differences in writing? How does vocabulary affect style? Approach these questions with the range of tools available in the NLP suite and GenderGuesser (http://www.hackerfactor.com/GenderGuesser.php#About).

Epilogue (Week 15, April 19-21): Digital humanities: A game changer?

On visual rhetoric

Required readings:

Franzosi, Roberto. 2015. "Of Stories and Beautiful Thing s: Digital Scholarship, Method, and the Nature of Evidence." Unpublished manuscript.

Healy, Kieran and James Moody. 2014. "Data Visualization in Sociology," *Annual Reviews of Sociology*, Vol. 4, pp. 105–28.

McQuarrie, Edward F. and David Glen Mick. 1996. "Figures of Rhetoric in Advertising Language." *The Journal of Consumer Research*, Vol. 22, No. 4, pp. 424-38.

Kostelnick, Charles. 2007. "The Visual Rhetoric of Data Displays: The Conundrum of Clarity," *IEEE Transactions on Professional Communications*, Vol. 50, No. 4, pp. 280–94.

Suggested readings:

Moretti, Franco. 1998 (1997). Atlas of the European Novel, 1800-1900. London: Verso.

Tufte, Edward R. 2006. Beautiful Evidence. Cheshire, CN: Graphics Press LLC.

Tukey, John W. 1969. "Analyzing Data: Sanctification or Detective Work?" *American Psychologist*, Vol. 24, No. 2, pp. 83-91.

Tukey, John W. 1980. "We Need Both Exploratory and Confirmatory." *The American Statistician*, Vol. 34, No. 1, pp. 23-25.

Wainer, Howard. 1984. "How to Display Data Badly," *American Statistician*, Vol. 38, No. 2, pp. 137–47.

Gold, Matthew K. (ed.). 2012. *Debates in the Digital Humanities*. Minneapolis: University of Minnesota Press.

Tom, Gail and Anmarie Eves. 1999. "The Use of Rhetorical Devices in Advertising." *Journal of Advertising Research*, Vol. 39, July-August, pp. 39-43.

Forceville, Charles. 1996. Pictorial Metaphor in Advertising. London: Routledge.

Dyer, Gillian. 1988[1982]. "Chapter 8. The Rhetoric of Advertising", In: pp. 127-150, *Advertising as Communication*. Oxford: Routledge.

Leigh, James H. 1994. "The Use of Figures of Speech in Print Ad Headlines." *Journal of Advertising*, Vol. 23, No. 2, pp. 17-33.

McQuarrie, Edward F. and David Glen Mick. 1999. "Visual Rhetoric in Advertising: Text-Interpretive, Experimental, and Reader-Response Analyses." *The Journal of Consumer Research*, Vol. 26, No. 1 pp. 37-54.

Scott, Linda M. 1994. "Images in Advertising: The Need for a Theory of Visual Rhetoric." *The Journal of Consumer Research*, Vol. 21, No. 2, pp. 252-73.

Bush, Alan J. and Gregory W. Boller. 1991. "Rethinking the Role of Television Advertising during Health Crises: A Rhetorical Analysis of the Federal AIDS Campaigns." *Journal of Advertising*, Vol. 20, No. 1, pp. 28-37.

Barnard, Malcolm. 2005. "Metaphor/metonymy/synechdoche". In" pp. 50-54, *Graphic Design as Communication*. Abingdon, UK: Routledge.

Tufte has been a leading scholar on data visualization. Bertin, Cleveland, and Wilkinson are "classical" readings on data visualization. Some of the other readings, Yau in particular, represent the current state of the art on data visualization.

Tufte, Edward R. 1997. Visual Explanations: Images and Quantities, Evidence and Narrative. Cheshire, CT: Graphics Press.

Tufte, Edward R. 2003. The Cognitive Style of PowerPoint. Cheshire, CT: Graphics Press.

Cleveland, William S. 1993. Visualizing Data. Summit, NJ: Hobart.

Cleveland, William S. 1994. The Elements of Graphing Data. Summit, NJ: Hobart.

Bertin Jaques. 1967 (2010). Semiology of Graphics: Diagrams, Networks, Maps. Redlands, CA: ESRI Press.

Wilkinson, Leland. 1995 (2005). *The Grammar of Graphics*. Second edition. New York: Springer. Yau, Nathan. 2012. *Visualize This: The Flowing Data Guide to Design, Visualization, and Statistics*. Indianapolis, IN: Wiley.

Munzner, Tamara. 2014. Visualization Analysis and Design. Boca Raton, FL: CRC Press.

Card, Stuart K., Jock D. Mackinlay, Ben Shneiderman (eds.). 1999. *Readings in Information Visualization: Using Vision to Think.* San Diego, CA: Academic Press.

Spence, Robert. 2014. *Information Visualization: An Introduction*. Third edition. New York: Springer.

Ware, Colin. 2012. *Information Visualization: Perception for Design*. Third edition. Waltham, MA: Elsevier.

Cleveland, William S. and Robert Mcgill. 1984. "The Many Faces of a Scatterplot," *Journal of the American Statistical Association*, Vol. 79, No. 388, pp. 807-22.

Funkhouser, H. Gray. 1937. "Historical Development of the Graphical Representation of Statistical Data," *Osiris*, Vol. 3, pp. 269-404.

Kosslyn, Stephen M. 1987. "Understanding Charts and Graphs." DTIC unpublished document.

McGill, Robert, John W. Tukey and Wayne A. Larsen. 1978. "Variations of Box Plots." *The American Statistician*, Vol. 32, No. 1, pp. 12–16.

Wickham, Hadley and Lisa Stryjewski. 2011. "40 Years of Boxplots." Unpublished manuscript. Tufte, Edward R. 2001 [1983]. *The Visual Display of Quantitative Information*. Cheshire, CT: Graphics Press.

Anscombe, Francis J. 1973. "Graphs in statistical analysis." *American Statistician*, Vol. 27, pp. 17–21.

Friendly, Michael and Daniel Denis. 2005. "The Early Origins and Development of the Scatterplot." *Journal of the History of the Behavioral Sciences*, Vol. 41, No. 2, pp. 103–130.

Marshall, Alfred. 1885. "On the Graphic Method of Statistics," *Journal of the Statistical Society of London*, Jubilee Volume (Jun. 22 - 24, 1885), pp. 251-260.

Keynes, John M. 1938. "Review of H.G. Funkhouser, Historical Development of the Graphical Representation of Statistical Data." *Economic Journal*, Vol. 48, No. 190, pp. 281–82.

Spence, Ian. 2005. "No Humble Pie: The Origins and Usage of a Statistical Chart," *Journal of Educational and Behavioral Statistics*, Vol. 30, No. 4, pp. 353–368.

Homework 15 (due Sunday April 24, at midnight)

NLP tools and your corpus: The most significant findings

Time to put it all together. What have you learned about your corpus using NLP tools? Have some consistent themes emerged? Did some tools provide more help than others in bringing out patterns in your data?

In this summary paper, do NOT simply copy and paste results from each homework/presentation. Try to write a coherent story. This may require dropping the results of some NLP tool. After all, you have submitted every homework on every tool; so, there isn't really a need to submit results from every single tool just to show that you can do it. If you decide not to report the results from a specific tool, you can add a footnote as to why you did that (e.g., because it basically supports the same findings of other tools; or... a specific tool provides slightly different results ...; or the tool provides irrelevant and misleading results, e.g., DBpedia and YAGO in annotating folktales). You may also wish to rerun some analyses in light of what you now know.

Be succinct!!! The paper should be around 2,500 (max!) words in length – about 7 double-space pages max! – excluding visuals.